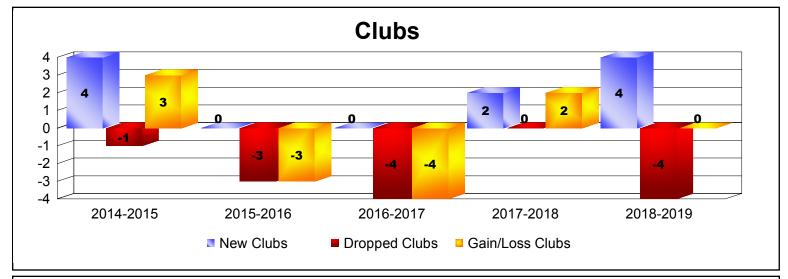
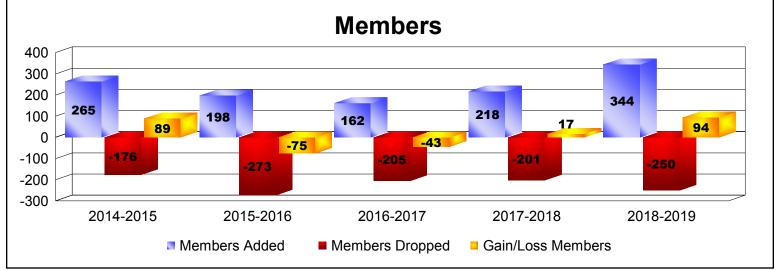
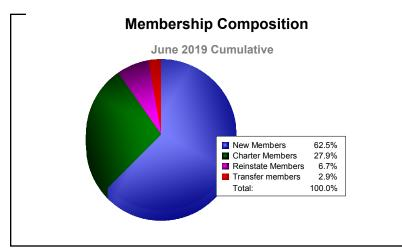
District 16 J

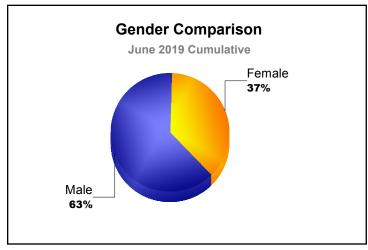
As of June 2019 Cumulative

Year	New Clubs	Dropped Clubs	Gain/ Loss Clubs	New Members	Charter Members	Reinstate Members	Transfer Members	Total Member Added	Total Members Dropped	Gain/ Loss Members
2014-2015	4	-1	3	155	101	7	2	265	-176	89
2015-2016	0	-3	-3	145	6	38	9	198	-273	-75
2016-2017	0	-4	-4	143	2	7	10	162	-205	-43
2017-2018	2	0	2	154	59	3	2	218	-201	17
2018-2019	4	-4	0	215	96	23	10	344	-250	94
Average	2	-2	0	162	53	16	7	237	-221	16









MBR0065 Page 1 of 1 10/3/2019 3:10:07PM